

SAIL

SOP

STANDARD OPERATING PROCEDURE (SOP)

For

Initiation of Online Exit request under NPS in case of superannuation



BRIEF

An exit is defined as closure of individual pension account of the subscriber under National Pension System.

Also note that the exit from NPS and purchase of annuity from empanelled Annuity service provider (ASP) are two separate processes.

It is mandatory for subscribers to purchase annuity scheme from Annuity Service Providers (ASP) empanelled by PFRDA.

Post receipt of the form by ASP and completely satisfying themselves of completeness of the form and KYC requirements, annuity shall be issued to subscriber.

More details on an Annuity service provider and annuity quotes etc. are available on the CRA's website as per link below:

NSDL Link:-

www.npscra.nsdl.co.in/annuity-service-providers.php

Kfintech Link:-

https://nps.kfintech.com/annuityserviceprovider.aspx

Before initiating the exit the retiree needs to ensure that his/her updated details (such as PAN, address, contact details, Bank details, nomination details etc.) are registered in his NPS account before initiating withdrawal.

If he wishes to update any registered details, please update online by accessing CRA system or submit Form S2 (**NSDL**: <u>Annexure S2</u> & K-Fintech: <u>Annexure K2</u>) to your POP. The retiree should fill the form only after updating the required details in the CRA system



Pre-requisite for Exit:

The 10 digit Claim ID is required to initiate Exit request. Claim ID is generated by CRA six months before attaining the age of 60 years in case of Superannuation. The Claim ID is communicated to NPS Subscribers through SMS/email alerts by CRA.

At the time of initiating superannuation exit request in CRA, the Claim ID gets auto-populated in online exit request.

Further, the Subscriber User should ensure the following before initiating Exit request:

- ✓ Verify your details such as address, contact details, Nomination details etc. registered in the CRA system and update, if required.
- ✓ Your PAN is registered in your NPS account.
- ✓ Your NPS account is FATCA compliant Exit from NPS is not allowed if Subscriber is not FATCA- compliant.
- ✓ Updated Bank details are available in your NPS account.

Steps to initiate online Exit request in CRA System by Subscriber

CRA links (For Online exit initiation)

https://cra-nsdl.com/CRA/

https://enps.kfintech.com/login/login/

Subscriber needs to login to his/her respective NPS account as per his CRA and initiate the online withdrawal process.

Here we have taken example of NSDL Online Exit request.

The process will be similar for Kfintech CRA.



Exit Mechanism through NSDL



Subscriber needs to login to CRA system www.cra-nsdl.com with PRAN as User ID & Password as given below in **Figure 1**



Figure 1

Subscriber needs to click on Menu "Exit from NPS" and select Sub-Menu "Initiate Withdrawal Request" as given below in Figure 2.



Figure 2

At this stage, Subscriber needs to select Withdrawal type as "Exit at 60" from the Drop down menu. The System will display a Pop-up message after selecting Withdrawal Type as "Exit at 60" as shown below in **Figure 3**.



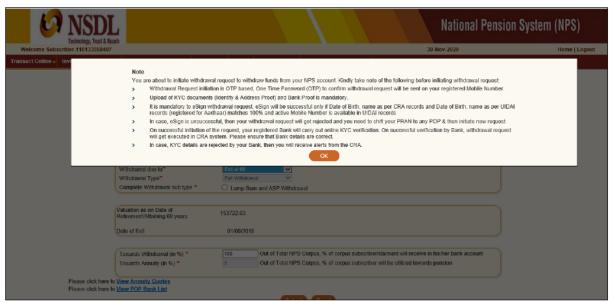


Figure 3

AT this stage, Corpus of the Subscriber as on Date of Exit is displayed at the field "Valuation as on Attaining 60 years" which helps Subscriber to identify whether he is eligible for complete withdrawal or not. Further, corpus of the Subscriber as on date is also displayed at the field "Total Valuation as on Date". If request is initiated prior to Attaining 60 years of age then value displayed at field "Valuation as on Date of Attaining 60 years" and "Total Valuation as on Date" will be same.

Subscriber needs to provide withdrawal fund allocation percentage. In case corpus is greater than Rs. 5 Lakh, then percentage towards Lump sum is displayed as 60% and percentage towards annuity as 40%. The Subscriber can also utilized more than 40% pension wealth for annuity, as per his/her choice. In case corpus is less than or equal to Rs. 5 Lakh, then percentage towards Lump sum is displayed as 100% and percentage towards Annuity as 0%. Subscriber can view Bank-POP List by clicking on the link "View POP Bank List". Please refer below **Figure 4**.



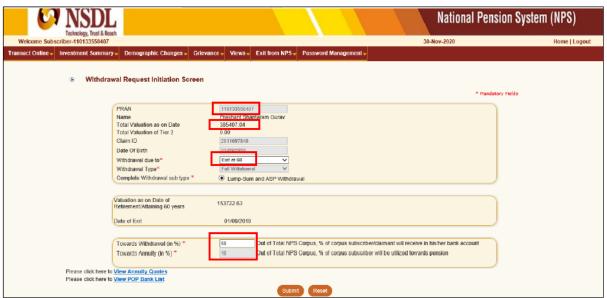


Figure 4

In above **Figure 4**, the Subscriber is required to Click on **'Submit'** button. On clicking 'Submit' button, system will validate whether:

- $\hfill\square$ Complete Bank details along with IFS Code are available in CRA records
- ☐ Subscriber's Bank is registered as empaneled Bank-POP in CRA system
- ☐ Mobile Number and Email ID are registered in CRA
- ☐ PAN is available in PRAN
- ☐ PRAN is FATCA compliant wherever applicable

If any of the above details are not available then, the Subscriber will not be allowed to initiate exit request. The relevant message will be displayed to the Subscriber

If all details mentioned above are available then, a Pop-up message will be displayed to the Subscriber. The Pop-up message will contain Existing bank details along with Mobile Number, email ID and PAN of the Subscriber. If details are correct, Subscriber needs to click on OK button to proceed further. Kindly refer below **Figure 5**.



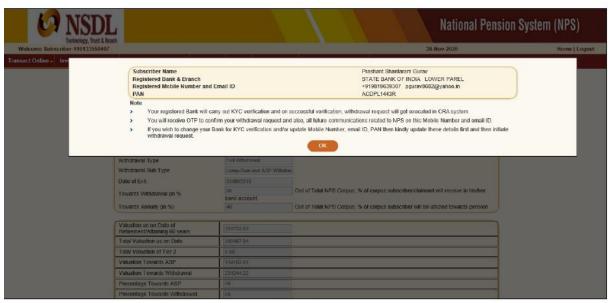
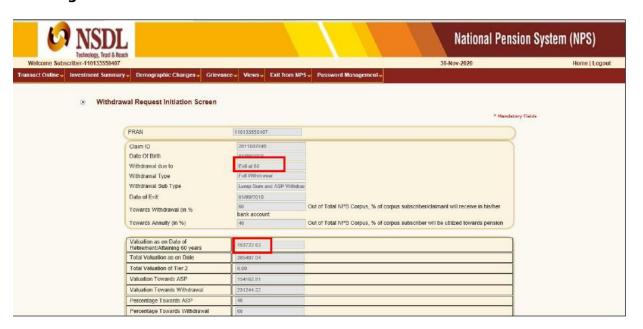


Figure 5

At this stage, Subscriber needs to select his/her Marital Status. If Subscriber is Married & Spouse is alive, then Subscriber needs to enter Spouse Name, Spouse Gender, Spouse DOB etc. Similarly, the Subscriber needs to capture other family member's details.

Then Subscriber needs to select Annuity Service Provider (like LIC, SBI, HDFC Life etc.) from the drop down list. List of the Annuity Service providers is displayed on the basis of Age and Corpus of the Subscriber. Further, Subscriber needs to select Annuity Scheme. List of Annuity Schemes is displayed on the basis of Marital Status of the Subscriber. Subscriber needs to select Annuity Frequency from the drop down menu. Please refer below **Figure 6**.





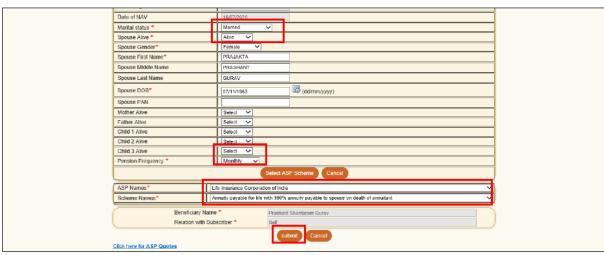


Figure 6

At this stage, various options selected along with existing address is displayed to the Subscriber. Also option is available to the Subscriber to provide Maiden Name (only in case of female Subscriber) and CKYC Number. However, these two fields are non-mandatory. Please refer below **Figure 7**.

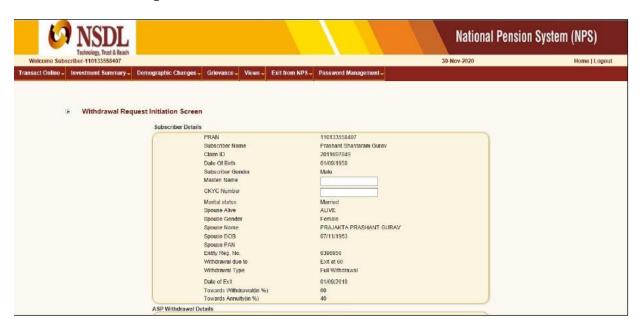






Figure 7

At this stage, existing bank details of the Subscriber along with Mobile Number, email ID and PAN of the Subscriber are displayed. Subscriber needs to click on "Confirm" button to proceed further. Please refer below **Figure 8**.







Figure 8

At this stage, existing nomination details of the Subscriber are displayed. **Subscriber needs to click on "Edit" button to enter Nominee address.** If required, Subscriber can add/update nominee details. Please refer below **Figure 9**.







Figure 9

Subscriber can enter maximum of three nominees. Subscriber needs to click on "Add" button to add more than one nominee. After entering nominee details and/or address details, Subscriber needs to click on "Confirm" button to proceed further. Please refer below **Figure 10**.



Figure 10

At this stage, Declaration Page is displayed to the Subscriber. Subscriber needs to select from the drop down menu whether he is politically exposed person, related to politically exposed person and history of conviction under criminal proceedings.

Further, Subscriber needs to select Declaration. After selection of declarations, Subscriber needs to click on "Confirm" button. Please refer below **Figure 11.**





Figure 11

At this stage, Document Check List is displayed to the Subscriber. Subscriber needs to tick against Withdrawal Form, Bank Proof and Identity & Address Proof. After selection of document check list, Subscriber needs to click on "Submit" button. Please refer below **Figure 12**.







Figure 12

At this stage, details entered by the Subscriber are displayed for confirmation. It is mandatory for Subscriber to upload scanned copies of KYC documents (Identity & Address Proof), Copy of PAN, Copy of PRAN Card/ePRAN and Bank Proof for seamless processing of Exit and annuity request. The Subscriber is required to upload all documents in a single scanned file.

After uploading documents, Subscriber needs to click on "Send OTP" button to receive OTP. OTP will be sent by CRA on registered mobile number. Subscriber needs to enter OTP and click on Submit button to complete initiation process.

Upload of scanned documents is mandatory. Subscriber will be allowed to generate OTP only if scanned documents are uploaded. Further, Subscriber can regenerate OTP by clicking on "Regenerate OTP" button in case OTP is not received. Please refer below Figure 13.

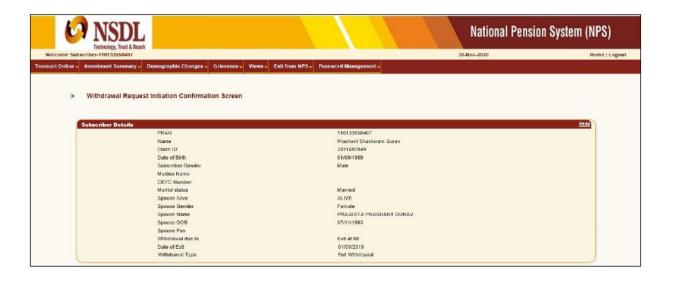














Figure 13

Once Subscriber clicks on "Submit OTP" button, withdrawal request will get captured and system will generate an Acknowledgement Number. The same will be displayed to the Subscriber. However, Exit request initiation process is not yet completed as Subscriber has to eSign Exit request. Please refer below Figure 14.





Figure 14

At this stage, once Subscriber clicks on "Proceed to eSign the Form" button, system will redirect subscriber to eSign Service Provider's Web Page. Subscriber needs to enter his/her Aadhaar/Virtual ID and click on "Send OTP" button to receive OTP. The Subscriber will receive an OTP from UIDAI (Aadhaar) on Mobile Number registered with Aadhaar. Please refer below Figure 15.

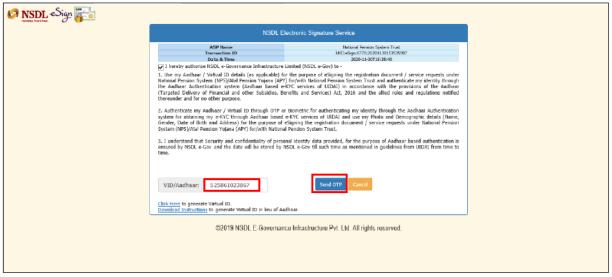


Figure 15

Once OTP is received, Subscriber needs to enter OTP and click on "Verify OTP" button to complete eSigning of the request. Please refer below **Figure 16**.



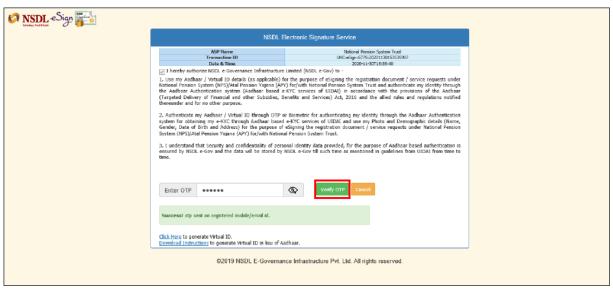


Figure 16

System will check whether name of the Subscriber as per CRA records and name as per UIDAI record matches 100%. If the name is matching 100% then only eSign will be successful.

At this stage, a message will be displayed about successful eSign of the exit request. Option is provided to the Subscriber to view & download system generated Withdrawal Form. In the Withdrawal Form, eSign, name, date and time stamp will be displayed. Please refer below **Figure 17**.

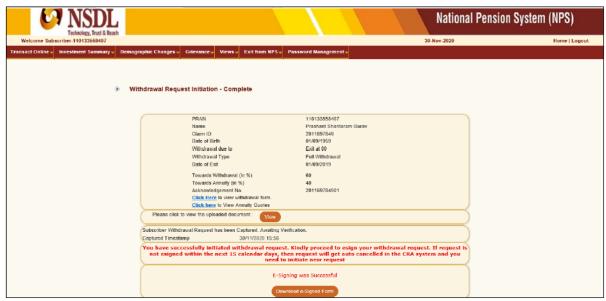


Figure 17

Retiree needs to download the form and submit the same to your nodal officer along with the relevant documents.



Exit Mechanism through K-Fintech



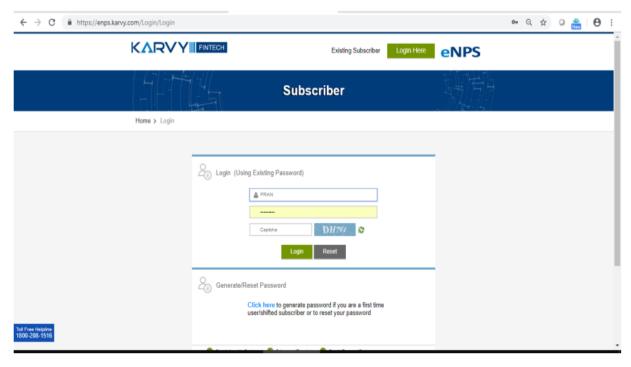


Figure-1

User will provide the PRAN and Password provided for submitting the online Withdrawal request.





Figure-2

After Login the subscriber will be able to view the personal details like Name, PRAN and scheme details as shown below.

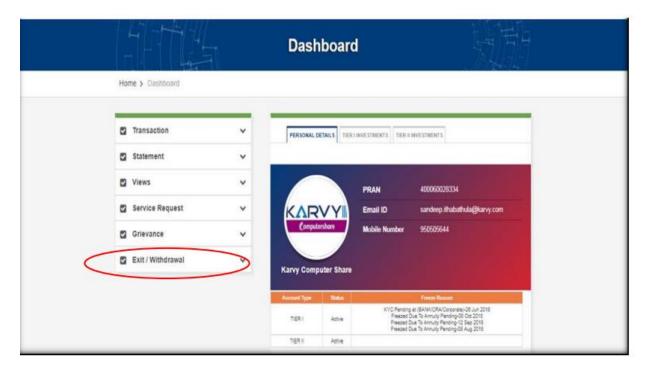


Figure-3

After logging in the CRA site, the subscriber will click on the menu 'Exit & Withdrawal' and then on the submenu where the types of withdrawal has to be selected by the User. **Withdrawal type & percentage of Withdrawal allocation:** The subscriber will select the Withdrawal type and percentage of Withdrawal allocation and submit the request. (Refer to conditions for maximum Withdrawal percentage etc.). Subscriber will be shown pop-up if he is eligible for complete Withdrawal.



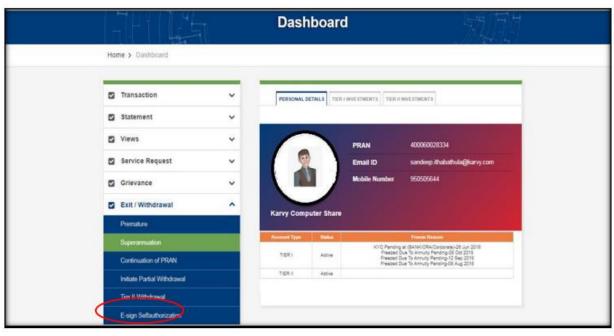


Figure-4

Subscriber will be able to view the all details pertaining to superannuation such as PRAN, Subscriber Name, Claim ID, Total Corpus, Withdrawal choice, Lumpsum Share, Annuity Purchase Share and Annuity details as shown below.

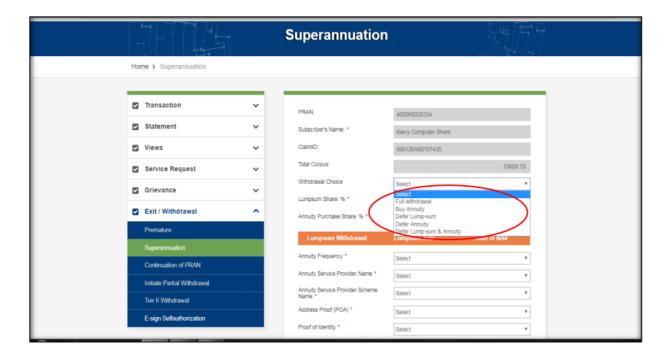


Figure-5



Subscriber's correspondence address will be displayed to the User.

	Subscriber Details		
Subscriber Sector *	AL		
Organization Name	department of accounts petro chemicals		
PRAN	400060028334		
Subsciber Name *	Karvy Computer Share		
Subscriber Gender*	Male	*	
Subsciber Date of Birth	16/01/1959		
Date of Retirement	16/01/2019		
Maiden Name	ABCDEE		
Father's Name *	asdsad		
MaritalStatus *	Married	*	
SpouseName *	ASDC		
Spouse DOB (DD/MM/YYYY)*	01/11/2000		
Spouse Gender*	Female	*	
Aadhaar			

PAN *	ASDPJ1254D	
CKYC Number	125411SDC	
Are you a Politically Exposed Person*	No ¥	
Are you related to a Politically Exposed Person*	No v	
Do you have any history of conviction under any criminal proceedings in India or abroad?*	No •	
Mobile Number*	9901889899	
Phone No	7788965548	
Email*	sandeep.ithabathula@karvy.com	
Flat/Room/Door/Block No: *	Karvy Selenium, Plot no 31 And 32	
Locality	N/A	
Village	Gachibowli, Nanakramguda	
City *	Hyderabad	
Pin Code *	500032	
State *	Telangana	
Country *	India	

Figure-6

Annuity Service Provider (ASP) Selection: User will select an ASP and ASP scheme for the ASPs empanelled by PFRDA under NPS.



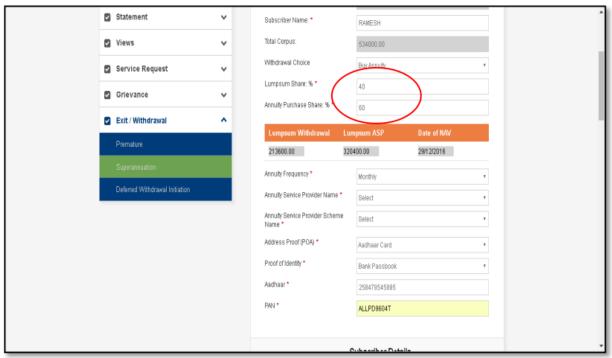


Figure-7

Bank Details: If subscriber's bank details are present in the CRA system, it will be displayed to the subscriber. Subscriber will click on confirm and proceed if bank details available in CRA records are updated. If User wants to change the address details, then User has to use the option 'Subscriber Maintenance' for change of details.

	Bank Details
Account Number *	123456789123
IFSC Code *	HDFC0000005
Bank Name	HDFC BANK LTD
Bank Branch Name	MUMBAI
Bank Address	BHULABHAI DESAITIRUPATI APARTMENT,,
MICR Code	400240005
# If you wish to change the Bank d modification form to POP (Point O	etails, please raise separate request through providing subscriber f Presence).
Note: If you change bank details,	exit and withdrawal request can be executed only after 30 days from the date gestation period) (applicable for all sectors).

Figure-8



Nomination Details: If Nomination details of the subscriber are available in CRA system, it will be displayed to the subscriber. The subscriber will click on the edit Button and will provide the complete Nomination details. User can add nominee by clicking the option Add Nominee as shown in below screen. User can add maximum 3 Nominees under single account

	Nominee Details - Tier 1	
	Nominee Details 1	
Name *	HGDAFH	
Relationship *	Spouse	۳
Major / Minor *	Major	۳
Date of Birth (DD/MM/YYYY)	07/04/1993	
Percentage Share *	100	
Flat/Room/Door/Block No *	122	
Area/Locality/Taluka	ASVBCXVBN	
Premises/Village	BHxhbjvbh	
City *	HYDERABAD	
Pin Code *	500008	
State *	Telangana	۳
Country *	India	7
	A	DD NOMINEE

Figure-9

Subscriber has to provide Family member details under option Annuity Service Provider (ASP)

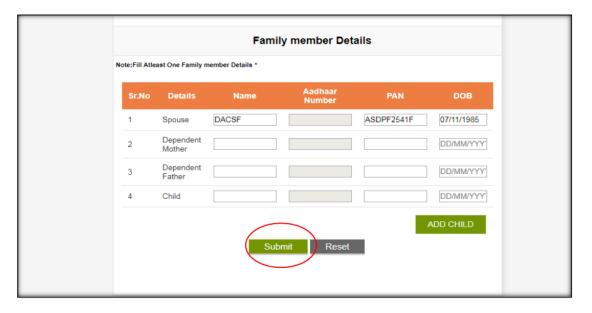


Figure-10



Once User clicks Submit, the details are saved in CRA system and acknowledgment number is provided along with the option to Download the withdrawal form in PDF format.

Users can also e-sign the withdrawal form through clicking option esign.

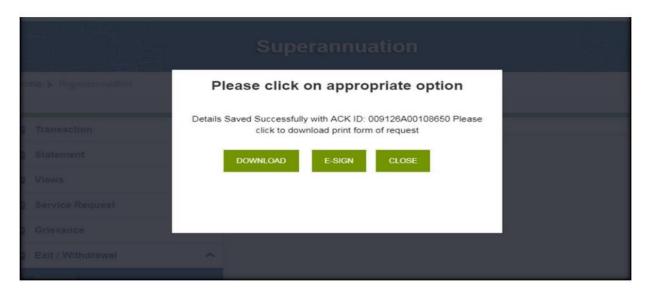


Figure-11

Once User clicks to the e-sign intimation is provided to the Subscriber informing that the e-sign charges are applicable and will be deducted from current quarter Tier 1 account.

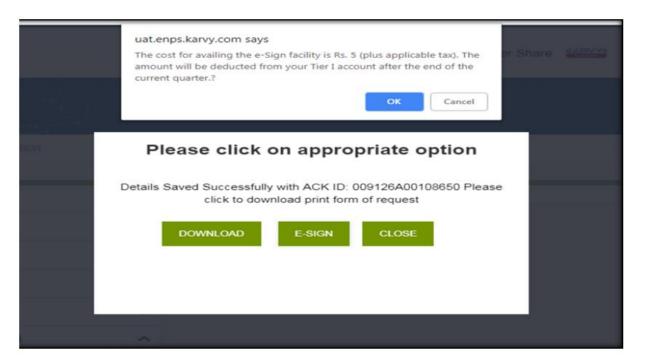


Figure-12



Once the User click to esign option, it is routed to esign service website as shown below. User has to provide Aadhar or Virtual ID and provide declaration and click request OTP.

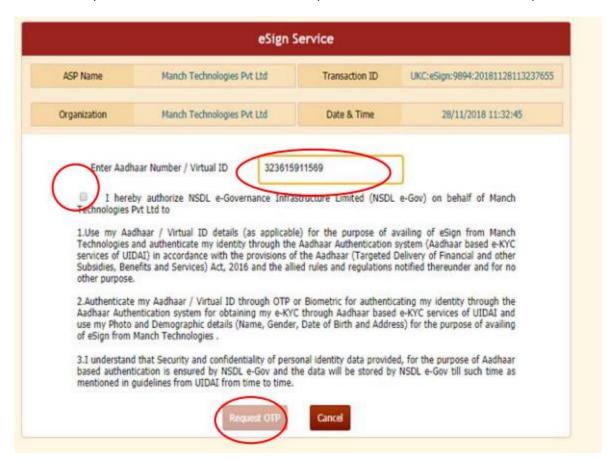


Figure-13

USER will be receiving an OTP in the registered mobile number which has to be provided in the OTP column and click the submit option.



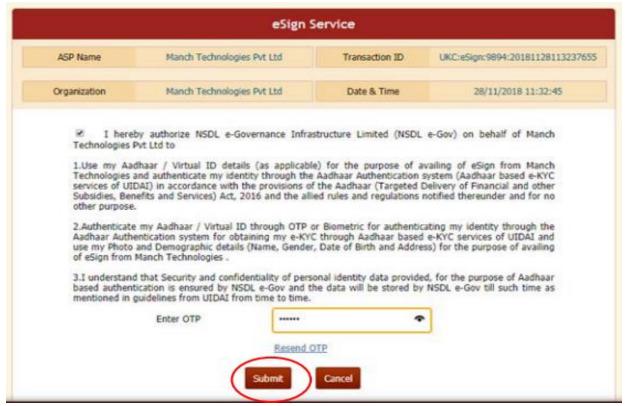


Figure-14

On submitting the request, message will be shown to the Subscriber 'Details saved successfully'

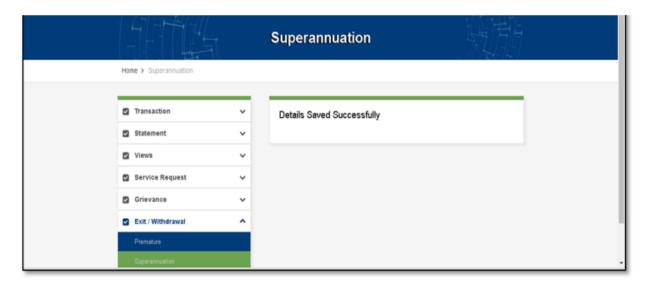


Figure-15

Retiree needs to download the form and submit the same to your nodal officer along with the relevant documents.

NATIONAL PENSION SYSTEM (NPS)

Central Recordkeeping Agency (CRA) - NSDL e-Governance Infrastructure Limited

Request For Change/Correction in Subscriber Master Details And/Or Reissue of I-PIN/T-PIN/PRAN Card

		•		- (-// -			, ,	,g		,,,o oa	leiully	Deloie	filling	up ille	ioiiii j						
For POP-SP/DDO/NL-CO	C use:					[For P	OP/P	OP-S	P/PA	NO/D	ΓO/D1	ΓA/Pr	AO/ 1	IL-AC)/NL-	00 u	se:			
Registration No.		_					Regist	tration	n No.												
Date of Receipt:		_					Date o	of Red	ceipt	:				POP/ NL-O			AO/D	TO/D	TA/Pi	AO/N	NL-AO/
Signature and Stamp of F	POP-SP/	DDO/N	L-CC				Entere	ed By	:					Date:							
							Verifie	d By:					[Date:							
Receipt No.: (Mandatory for Po	OP/POP-Si	P)																			
Acknowledgement No.																					
(To be filled by Nodal Office as g		-			-	^1															
hereby request for the follow	_		_	_	_)].														_	
A) Change or Correction		scribe	r Mast	er Det	ails _		B) R	Reiss	ue o	f I-PI	N or	T-PIN	(Not	Applic	able fo	r NPS-	Lite S	ubscrib	er)		
C) Reissue of PRAN Car	rd																				
Permanent Retirement A	ccount	Numb	er *:																		
hereby submit the following orresponding rows.]	details of	change	e. [Pleas	e tick (√) the bo	x on l	eft marg	in of a	approj	oriate	row v	vhere (chang	e/corre	ection	is requ	uired a	and pro	ovide t	he det	tails in t
Section A – Change or C	orrectio	n in S	ubscrib	oer Ma	ster De	tails	(* Indic	cates	Mand	atory	Field)									
1. PERSONAL DETAIL	S: (Pleas	se refer	to Sr. No	.1 of the	e instruction	ons)															
Name of Applicant in full	I	Shri		Sı	mt.		Kuma	ari _													
First Name*																					
Middle Name																					
Last Name																					
Subscriber's Maiden Name																					
Father's Full Name:																					
First Name																					
Middle Name																					
Last Name																					
Mother's Full Name:																					
First Name																					
Middle Name																					
Last Name																					
Date of Birth				<i>I</i> у																	
(Date of Birth should be sup			nt docum			lal Offi	ce shall	-		ame l	efore	updat	ing de	tails ir	the C	RA sy	stem.))			
Gender [please tick (✓)]		Male		_	emale				hers		_										
Marital Status [please tid	CK (✓)]	Marri	ed	\	Jnmarrie	ed		Ot	hers												
PAN CARD																					
Spouse Name (Refer Sr. No. 1 of instructions)																					
KYC Number											(Generate	ed from (Central F	YC Red	istrv. Su	bmissio	n of proc	f for the	same is	necessar
Retirement Adviser Code																,					
KYC Number, Retirement	Adviser C	ode and	d Spouse	e Name	fields are	e not a	pplicat	ole for	Gove	rnme	nt & I	NPS L	ite Su	bscrib	ers						
2. PROOF OF IDENTIT	ΓΥ (Pol)	(Any one	e of the d	docume	nts need t	to be p	rovided	l along	with	the id	entific	ation r	umbe	r) [Plea	ise refe	r Sr. No	o. 2 of t	he instri	uctions]		
Passport								Pa	asspo	rt Ex	piry [Date			1		m /				
Voter ID Card									AN Ca		. , -										
Driving License											nse F	Expiry	Date	e d		1		1			
NREGA JOB Card									9		.55 L	y	_ 310			. '		,			
Others	Name o	of the II)													Plea	se refe	r Sr. No	. 2 of th	e instru	uctions.
Г			haar] nu																		

	Correspondence Address	Permanent Address
[Please tick (✓), as applicable]	Passport /Driving License/UID (Aadhaar)/Voter ID card/NREGA Jo Card/Ration Card/Others	b Passport /Driving License/UID (Aadhaar)/Voter ID card/NREGA Job Card/Ration Card/Others
#Not more than 2 months old. Please refer Sr. No. 2 of the instructions	Registered Lease/Sale agreement of residence/Municipal Tax	Registered Lease/Sale agreement of residence/Municipal Tax
	Receipt #Latest Piped Gas/Water/Electricity/Telephone[Landline or postpaid	Receipt #Latest Piped Gas/Water/Electricity/Telephone[Landline or postpaid
4.4 CODDESDONDENCE ADDRESS DETAIL	mobile] Bill	mobile] Bill
4.1 CORRESPONDENCE ADDRESS DETAIL		D
Address Type* Residential/Busine Flat/Room/Door/Block no.	ess Residential Business Land	Registered Office Unspecified Unspecified
Premises/Building/Village	Lanu	IIIdik
Road/Street/Lane		
Area/Locality/Taluk		DIM On de
City/Town/District		PIN Code
State/U.T.		
4.2 PERMANENT ADDRESS DETAILS	[Tick (✓) in the box in case the address is sar	ne as above.] (Please refer Sr. No. 2 of the instructions)
Address Type* Residential/Busine	ess Residential Business	Registered Office Unspecified
Flat/Room/Door/Block no.	Land	mark
Premises/Building/Village		
Road/Street/Lane		
Area/Locality/Taluk		
City/Town/District		PIN Code
State/U.T.		
5. CONTACT DETAILS		
Tel. (Off) (with STD code) +	Tel. (Res) (with STD code)	
Mobile + 9 1		uired for communication and to get SMS alerts)
Email ID		
6. OTHER DETAILS (Please refer to Sr no. 3 of the	ne instructions)	
▶ Occupation Details [please tick(✓)] Private Sector Public Sector	Government Sector Professional	
Self Employed Homemaker	Student Others (Please Specif	y)
Income Dange (nor annum) Linta 1		lac to 25 lac 25 lac and above
► Income Range (per annum) Upto 1 lac		
► Educational Qualifications Below SSC		Professionals (CA, CS, CMA, etc.)
 ▶ Educational Qualifications Below SSC ▶ Please Tick If Applicable Politically expo 	osed person Related to Politically expo	sed Person (Please refer instruction no.3)
 ▶ Educational Qualifications Below SSC ▶ Please Tick If Applicable Politically expo 		sed Person (Please refer instruction no.3)
 ▶ Educational Qualifications Below SSC ▶ Please Tick If Applicable Politically expo 	osed person Related to Politically expo	sed Person (Please refer instruction no.3)
 ▶ Educational Qualifications Below SSC ▶ Please Tick If Applicable Politically expo 7. SUBSCRIBER BANK DETAILS [All bank details are considered by the constraints of the constraints	Related to Politically exponents are mandatory except MICR Code.] (Please I	sed Person (Please refer instruction no.3)
 ▶ Educational Qualifications Below SSC ▶ Please Tick If Applicable Politically expo 7. SUBSCRIBER BANK DETAILS [All bank d You want to change Bank details of: Tier I 	Related to Politically exponents are mandatory except MICR Code.] (Please I	sed Person (Please refer instruction no.3)
 ▶ Educational Qualifications Below SSC ▶ Please Tick If Applicable Politically expo ▼ 7. SUBSCRIBER BANK DETAILS [All bank d You want to change Bank details of: Tier I (In case you want to change bank details in bot 	Related to Politically exponents are mandatory except MICR Code.] (Please of the Tier II Code.] (Please of the Tier II & Tier II Account, tick both check box)	sed Person (Please refer instruction no.3)
 ▶ Educational Qualifications Below SSC ▶ Please Tick If Applicable Politically expo 7. SUBSCRIBER BANK DETAILS [All bank of You want to change Bank details of: Tier I (In case you want to change bank details in bot Tier I Account : Savings A/c 	Related to Politically exponents are mandatory except MICR Code.] (Please of the Tier II Code.] (Please of the Tier II & Tier II Account, tick both check box)	sed Person (Please refer instruction no.3)
■ Educational Qualifications Below SSC ■ Please Tick If Applicable Politically expo 7. SUBSCRIBER BANK DETAILS [All bank of You want to change Bank details of:Tier I (In case you want to change bank details in bot Tier I Account: Savings A/c Bank A/c Number	Related to Politically exponents are mandatory except MICR Code.] (Please of the Tier II Code.] (Please of the Tier II & Tier II Account, tick both check box)	sed Person (Please refer instruction no.3)
■ Educational Qualifications Below SSC ■ Please Tick If Applicable Politically export 7. SUBSCRIBER BANK DETAILS [All bank of You want to change Bank details of: Tier I (In case you want to change bank details in bot Tier I Account: Savings A/c Bank A/c Number Bank Name	Related to Politically exponents are mandatory except MICR Code.] (Please of the Tier II Code.] (Please of the Tier II & Tier II Account, tick both check box)	sed Person (Please refer instruction no.3)
■ Educational Qualifications Below SSC ■ Please Tick If Applicable Politically export 7. SUBSCRIBER BANK DETAILS [All bank of the company o	Related to Politically exponents are mandatory except MICR Code.] (Please of the Tier II Code.] (Please of the Tier II & Tier II Account, tick both check box)	refer to Sr no. 4 of the instructions)
■ Educational Qualifications Below SSC ■ Please Tick If Applicable Politically export 7. SUBSCRIBER BANK DETAILS [All bank of the company o	Related to Politically exponents are mandatory except MICR Code.] (Please of the property of	refer to Sr no. 4 of the instructions) PIN Code
■ Educational Qualifications Below SSC ■ Please Tick If Applicable Politically export 7. SUBSCRIBER BANK DETAILS [All bank of the content o	Related to Politically exponents are mandatory except MICR Code.] (Please of the property of	refer to Sr no. 4 of the instructions) PIN Code
■ Educational Qualifications Below SSC ■ Please Tick If Applicable Politically export 7. SUBSCRIBER BANK DETAILS [All bank of the content o	Related to Politically exponents are mandatory except MICR Code.] (Please of the property of	refer to Sr no. 4 of the instructions) PIN Code
■ Educational Qualifications Below SSC ■ Please Tick If Applicable Politically export 7. SUBSCRIBER BANK DETAILS [All bank of the content o	Related to Politically exponents are mandatory except MICR Code.] (Please of the code is a second part of the code is a second par	refer to Sr no. 4 of the instructions) PIN Code
■ Educational Qualifications Below SSC ■ Please Tick If Applicable Politically expr 7. SUBSCRIBER BANK DETAILS [All bank of You want to change Bank details of: Tier I (In case you want to change bank details in bot Tier I Account: Savings A/c Bank A/c Number Bank Name Branch Name Branch Address Bank MICR Code Tier II Account: If same as Tier I, Please Savings A/c Savings	Related to Politically exponents are mandatory except MICR Code.] (Please of the code is a second part of the code is a second par	refer to Sr no. 4 of the instructions) PIN Code
■ Educational Qualifications Below SSC ■ Please Tick If Applicable Politically export 7. SUBSCRIBER BANK DETAILS [All bank of the content o	Related to Politically exponents are mandatory except MICR Code.] (Please of the code is a second part of the code is a second par	refer to Sr no. 4 of the instructions) PIN Code
■ Educational Qualifications Below SSC ■ Please Tick If Applicable Politically export 7. SUBSCRIBER BANK DETAILS [All bank of the content o	Related to Politically exponents are mandatory except MICR Code.] (Please of the code is a second part of the code is a second par	refer to Sr no. 4 of the instructions) PIN Code
■ Educational Qualifications Below SSC ■ Please Tick If Applicable Politically export 7. SUBSCRIBER BANK DETAILS [All bank of the content o	Related to Politically exponents are mandatory except MICR Code.] (Please of the code is a second part of the code is a second par	refer to Sr no. 4 of the instructions) PIN Code Country Country

8. SUBSCRIBERS NOMINATION DETAILS (PI	ease refer to Sr. No . 5 of th	e instructions)					
You want to change Nomination details of: Ti	er I Tiei	· II					
(In case you want to change nomination details i	n both Tier I & Tier II Acc	count, tick both o	check box)				
Tier I Account :							
Name of the Nominee (You can nominate up to a max	imum of 3 nominees and if y	ou desire so please	fill in Addition	al Nominat	tion Form pr	ovided on page n	o. 4 & 5 separately.)
First Name	Mic	Idle Name				Last Name	
Relationship with the Nominee		Date of Birth	(In case of N	Minor)		I m m I	
Nominee's Guardian Details (in case of a minor)							
First Name	Mic	ldle Name				Last Name	
Tier II Account: If same as Tier I, Please	Tick (✓) else, provide tl	he details below	v:				
Name of the Nominee (You can nominate up to a max	imum of 3 nominees and if y	ou desire so please	fill Additional	Nominatio	n Form prov	ided on pages 4 8	& 5 separately)
First Name	Mic	Idle Name				Last Name	
Relationship with the Nominee		Date of Birth	(In case of I	Minor)		1 m m 1	
Nominee's Guardian Details (in case of a minor)							
First Name	Mic	Idle Name				Last Name	
Reissue of T-PIN, I-PIN and reissue of PRA per the preference given at the time of region the applicant, do hereby declare that the information	stration under NPS.						
& belief.	,	,	3.3			ignature/Thum	.h
Date: d d / m m / y y y						sion* of the Sul	
To be filled by POP / POP-SP KYC Compliance : Yes KYC document accepted for identify proof :	No No						
DOD (DOD OD Over)	Name :		ture of Autl	F	Place :	m m I)	/ y y y
POP / POP-SP Seal							

Annexure - S2

ADDITIONAL NOMINATION FORM

INSTRUCTIONS FOR FILLING IN THE FORM

The details of nominees to whom the outstanding pension wealth of the Subscriber is payable in case of the demise of the Subscriber before entire proceeds are withdrawn is to be provided hereunder (Please refer instruction no: 5). Also, please note that in case of demise of the Subscriber after opting for deferred withdrawal, all the outstanding pension wealth present in the NPS account of the Subscriber shall be withdrawn upon receiving the request and paid to the nominees as mentioned in this form and the same would be treated as full and final discharge of the obligation.

· ·	e Tick{\sigma\}) Tier I Tier II	account under NPS.
kindly fill separate Nomination Form)		for both account and in case of different nomination ne person(s) mentioned below who is/are member(s)/
of my family to receive the amount in my PRAN acco		
1. Name of the Nominee:		
1st Nominee	2nd Nominee	3rd Nominee
First Name Middle Name Last Name	First Name Middle Name Last Name	First Name Middle Name Last Name
2. Present Communication address of the nomi	nees:	
Address of 1st Nominee	Address of 2nd Nominee	Address of 3rd Nominee
3. Date of Birth* (Only in case of a minor):		
1st Nominee	2nd Nominee d d / m m / y y y y	3rd Nominee
4. Relationship with the Nominee:		
4at Naminas		
1st Nominee	2nd Nominee	3rd Nominee
1st Nominee	2nd Nominee	3rd Nominee
5. Percentage Share:	2nd Nominee	3rd Nominee
	2nd Nominee 2nd Nominee %	3rd Nominee 3rd Nominee %
5. Percentage Share:	2nd Nominee %	
5. Percentage Share: 1st Nominee %	2nd Nominee %	
5. Percentage Share: 1st Nominee % 6. Nominee's Guardian Details (Only in case of a	2nd Nominee	3rd Nominee % 3rd Nominee's Guardian Details First Name
5. Percentage Share: 1st Nominee 6. Nominee's Guardian Details (Only in case of a 1st Nominee's Guardian Details	2nd Nominee	3rd Nominee % 3rd Nominee's Guardian Details
5. Percentage Share: 1st Nominee	2nd Nominee % minor): 2nd Nominee's Guardian Details First Name Middle Name Last Name 20 at	3rd Nominee % 3rd Nominee's Guardian Details First Name Middle Name

*Note: Left thumb impression in case of illiterate male Subscriber and Right thumb impression in case of illiterate female subscriber must be obtained.

1.1	Annexure -
TO BE FILLED/ATTESTED BY POP-SP/DDO/NL-CC	
Certified that the above declaration and nomination details has been signed	/ thumb impressed before me by Sh/Smt/Msries have been read over to him / her by me and got confirmed by him / her.
and he she have read the entities / entities	ties have been read over to min / her by the and got committed by min / her.
Rubber Stamp of the POP-SP/DDO/NL-CC	Signature of the Authorised Person
Rubbel Staffip of the POP-SP/DDONL-CC	Signature of the Authorised Person
POP-SP/DDO/NL-CC Registration Number	Designation of the Authorised Person :
(Allotted by CRA)	POP-SP/DDO/NL-CC Office Name :
Date	
TO BE FILLED/ATTESTED BY POP/POP-SP/PAO/DTO/DTA/PrAO/NL-AO/NL-OO	POP/POP-SP/PAO/DTO/DTA/PrAO/NL-AO/NL-OO Registration Number
	(Allotted by CRA):
Rubber Stamp of the POP/POP-SP/PAO/DTO/DTA/PrAO/NL-AO/NL-OO	Signature of the Authorised Person
	orginate of the Authorised Forest

Ver 1.1 Annexure - S2

INSTRUCTIONS FOR FILLING THE FORM

General Guidelines

- (a) This form is to be used for the purpose of change/correction in Subscriber master details, reissue of I-Pin /T-Pin, reissue of PRAN card.
- (b) The form is to be submitted at the Nodal Office POP/POP-SP for carrying out the necessary changes.
- (c) Please tick the box on the left margin of appropriate row where change/correction is required and provide the details in the corresponding row. Please strike off the remaining blank rows for which no change is requested.
- (d) Form to be filled legibly in BLOCK LETTERS and in BLACK INK only.
- (e) Details Marked with (*) are the mandatory fields. Mention 12 digits PRAN correctly.
- (f) All Dates should be in "DD/MM/YYYY" Format.
- (g) Reissue of T-PIN, I-PIN (Not Applicable for NPS-Lite Subscriber) and reissue of PRAN card will be chargeable to Subscriber/employer by CRA.

S. No	Item No.	Item Details		Instr	uctio	ns
1	1	Spouse Name	If mai	rried, spouse name is mandatory.		
			S.No	Proof of Identity (Copy of any one)	S.No	Proof of Address (Copy of any one)
			1	Passport issued by Government of India.	1	Passport issued by Government of India
			2	Ration card with photograph.	2	Ration card with photograph and residential address
			3	Bank Pass book or certificate with Photograph.	3	Bank Pass book or certificate with photograph and residential address
			4	Certificate of the POP for an existing customer.	4	Certificate of the POP for an existing customer.
			5	Voters Identity card with photograph and residential address.	5	Voters Identity card with photograph and residential address
			6	Valid Driving license with photograph	6	Valid Driving license with photograph and residential address
			7	Certificate of identity with photograph signed by a Member of Parliament or Member of Legislative Assembly	7	Letter from any recognized public authority at the level of Gazetted officer like District Magistrate, Divisional commissioner, BDO, Tehsildar, Mandal Revenue Officer, Judicial Magistrate etc.
		Identity,	8	PAN Card issued by Income tax department	8	Certificate of address with photograph signed by a Member of Parliament or Member of Legislative Assembly
		Correspondence & Permanent address	9	Aadhar Card / letter issued by Unique Identification Authority of India	9	Aadhar Card / letter issued by Unique Identification Authority of India clearly showing the address
2	2, 3 & 4	details	10	Job cards issued by NREGA duly signed by an officer of the State Government	10	Job cards issued by NREGA duly signed by an officer of the State Government
			11	Identity card issued by Central/State government and its Departments, Statutory/ Regulatory Authorities, Public Sector Undertakings, Scheduled commercial Banks, Public Financial Institutions, Colleges affiliated to universities and Professional Bodies such as ICAI, ICWAI, ICSI, Bar Council etc.		The identity card/document with address or letter of allotment of accomodation issued by any of the following: Central/State Government and its Departments, Statutory/Regulatory Authorities, Public Sector Undertakings, Scheduled Commercial Banks, Financial Institutions and listed companises for their employees.Pension or Family Pension Payment Orders issued by Govt. Departments or PSU containing address.
				12	Photo. Identity Card issued by Defence, Paramilitary and Police department's	12
			13	Ex-Service Man Card issued by Ministry of Defence to their employees.	13	Latest Telephone bill (landline & postpaid mobile) in the name of the Subscriber / Claimant and showing the address (less than 2 months old)
			14	Photo Credit card.	14	Latest Property/house Tax receipt (not more than one year old)
					15	Existing valid registered lease agreement of the house on stamp paper (in case of rented/leased accommodation)
			th (ii) If to	the address on the document submitted for identity proof be e account opening form, the document may be accepted a the address indicated on the document submitted for iden	as a va tity pro d. All fu	oof differs from the current address mentioned in the account sture communications will be sent to correspondence address.
3	6	Politically Exposed Person	count		or polit	been entrusted with prominent public functions in a foreign ticians, senior government, judicial or military officials, senior als.
4	7	Subscriber's Bank Details	conta prepr	ining Subscriber Name, Bank Name, Bank Account Nui	mber a bank	by a documentary proof. Please attach a cancelled cheque and IFS Code. If cheque is not available or cheque is not statement or bank certificate or letter from Bank mentioning uld be submitted.
5	8	Subscriber's Nomination Details	not be			nominees must be integer. Decimals/Fractional values shall sall the nominees must be equal to 100. If sum of percentage

General Information for Subscribers

- a) The Subscriber can obtain the status of his/her application from their designated Nodal Officer/employer.
- b) Subscribers are advised to retain the acknowledgement slip signed/ stamped by the Nodal Officer / POP / POP-SP where they submit the application.
- c) For more information, contact CRA:

Website: https://www.npscra.nsdl.co.in

Call: 022-4090 4242

<u>Address</u>: Central Recordkeeping Agency (CRA) NSDL e-Governance Infrastructure Limited

1st Floor, Times Tower, Kamala Mills Compound, Senapati Bapat Marg,

Lower Parel (W), Mumbai - 400013

Form S2

Request For Change/Correction in Subscriber Master details And/Or Reissue of PRAN Card

(To avoid mistake(s), please read the accompanying instructions carefully before filling up the form)

PRAN is mandatory. Fill only the field(s)which is/are to be modified with the revised details.
POP Reference number
(In case of All Citizen Subscriber) I hereby request for the following details for the change. (Please tick)
(A) Changes or Correction in Personal details (C) Reissue of PRAN Card
(B) Changes or Correction in Nomination details (D) Changes or Correction in Date of Birth
Permanent Retirement Account Number *:
I hereby submit the following details of change. (Please tick the box on left margin of appropriate row where change/correction is required and provide the details in the corresponding rows.)
Central Government State Government All Citizen Corporate
Section A: Change in Personal Details (Please refer to Sr. No.1 to 5of the instructions for supporting document)
Change or Correction in Name (* Indicates Mandatory Field)
1. Full Name (Full expanded name: Initials are not permitted)
Please Tick as applicable Shri Smt. Kumari
First Name*
Middle Name
Last Name
Last ivalile
If the correction in the name to be made in Hindi, Yes (Please provide the details in the annexure)
2. Gender : Male Female
3. PAN (PAN should be supported by copy of PAN card)
4. Category (Please tick (√) any one): Government Private Sector Self Employed NRI Others
5. Father's Full Name:
First Name*
Middle Name
Last Name
In case of changes in details pertaining to the point 1 or 5, CRA shall reprint the PRAN card and shall send the same to the subscriber. This will be charged by CRA.
6. Correspondence Address (NRIs may please refer to Sr. No. 4 of the instructions):
Flat/Unit No/Block no*.
Name of Premise /Building /Village
Area /Locality/Taluka
District/Town/City*
State/Union Territory*
Country*
Pin Code*

KARVY Omputershare

Form S2

ne of Premise /Building /Village						
a /Locality/Taluka						
a / Locality/ Talaka						
rict/Town/City*						
te/Union Territory*						
Code*	8. Phone No.					
Code	8. PHOHE NO.	STD Code		Phon	e No	
Mobile Phone		0.2 0040				
Email ID						
You want to change Bank details of (In case you want to change bank	details in both Tier I	& Tier II Account	t, tick both c	heck box)	
Tier I Account: Sa Bank A/c Number *	vings A/c C	urrent A/c				
Bank Name*						
Dalik Name						
Bank Branch*						
Bank Branch* Bank Branch Address*						
Bank Branch Address*	Rank Bra	nch IES Code*				
Bank Branch Address* Pin Code*		nch IFS Code*				
Bank Branch Address*		nch IFS Code*				
Bank Branch Address* Pin Code*	oplicable)	nch IFS Code*				
Bank Branch Address* Pin Code* Bank MICR Code (Wherever a) Tier II Account: If same as ab	opplicable)					
Bank Branch Address* Pin Code* Bank MICR Code (Wherever at Tier II Account: If same as at Savings A/c Current A/	opplicable)					
Bank Branch Address* Pin Code* Bank MICR Code (Wherever a) Tier II Account: If same as ab	opplicable)					
Bank Branch Address* Pin Code* Bank MICR Code (Wherever at Tier II Account: If same as at Savings A/c Current A/	opplicable)					
Bank Branch Address* Pin Code* Bank MICR Code (Wherever and Savings A/c Current A/Bank A/c Number * Bank Name*	opplicable)					
Bank Branch Address* Pin Code* Bank MICR Code (Wherever all Account: If same as absorbed Savings A/c Current A/Bank A/c Number *	opplicable)					
Bank Branch Address* Pin Code* Bank MICR Code (Wherever all Account: If same as absolings A/c Current A/Bank A/c Number * Bank Name* Bank Branch*	opplicable)					
Bank Branch Address* Pin Code* Bank MICR Code (Wherever and Savings A/c Current A/Bank A/c Number * Bank Name*	opplicable)					
Bank Branch Address* Pin Code* Bank MICR Code (Wherever all Account: If same as absolings A/c Current A/Bank A/c Number * Bank Name* Bank Branch*	opplicable)					
Bank Branch Address* Pin Code* Bank MICR Code (Wherever all Account: If same as absolings A/c Current A/Bank A/c Number * Bank Name* Bank Branch*	poplicable) pove for Tier I Yes c					



KCRA042-1.0

Form S2 Section B – Change in Subscriber's No	omination Details (Please refer to Sr. No.6 and 7 of	the instructions)			
You want to change Nomination details of:	ier I Tier II				
(In case you want to change nomination details in both	Tier I & Tier II Account, tick both check box)				
Tier I Account:					
1. Name of the Nominee*:					
1st Nominee	2nd Nominee	3rd Nominee			
First Name*	First Name*	First Name*			
Middle Name	Middle Name	Middle Name			
Last Name	Last Name	Last Name			
2.Date of Birth* (Only in case of a mind	or):				
1st Nominee	2nd Nominee	3rd Nominee			
D D M M Y Y Y Y 3. Relationship with the Nominee*:	D D M M Y Y Y	D D M M Y Y Y Y			
1st Nominee	2nd Nominee	3rd Nominee			
4 Daysontone Chaye*.					
4. Percentage Share*: 1st Nominee %	2nd Nominee %	3rd Nominee %			
5. Nominee's Guardian Details* (Only in					
1st Nominee's Guardian Details	2nd Nominee's Guardian Details	3rd Nominee's Guardian Details			
First Name*	First Name*	First Name*			
Middle Name	Middle Name	Middle Name			
Last Name	Last Name	Last Name			
Tier II Account: If same as above for	Γier I Yes else				
1. Name of the Nominee*:					
1st Nominee First Name*	2nd Nominee First Name*	3rd Nominee First Name*			
Middle Name	Middle Name	Middle Name			
Winding Name	Windle Warne	Wilder Wallie			
Last Name	Last Name	Last Name			
Last Name	Last Ivalile	Last Name			
2.Date of Birth* (Only in case of a mind	•				
1st Nominee D D M M Y Y Y Y	2nd Nominee D D M M Y Y Y Y	3rd Nominee D D M M Y Y Y Y			
3. Relationship with the Nominee*:					
1st Nominee	2nd Nominee	3rd Nominee			

Page 3 of 8 KCRA042-1.0

Form S2

4. Percentage Share*:								
1st Nominee	% 2nd Nominee				d Nomine	nee %		
5. Nominee's Guardian Details* (O	nly in case of a n	ninor):						
1st Nominee's Guardian Details	2nd Nomi	nee's Guardian	Details	3	rd Nomii	nee's Gu	ıardian	Details
First Name*	First Name	<u>*</u>		Fir	st Name*	•		
Middle Name	Middle Na	ime		Mi	ddle Nan	ne		
Last Name	Last Name	,		Las	st Name			
Section C- Request for Reissue	of PRAN card.							
Reissue of PRAN card will be chargeable I								
Castian D. Change on Connection	in Data Of Bi							
Section D- Change or Correction	in in Date Of Bi	rtn						
	(* Employer certifica	ition is Mandatory	& Please ref	fer to Sr. No	o.8 of the ir	nstructions.	.)	
D D M M Y Y Y Y								
I		, the applican	it, do hereby					
Declare that the information provided	above is true to the	best of my knowl	edge & belie	f.				
Date of Birth						Cianatur	o/Thumb	
D D M M Y Y Y	Υ				Signature/Thumb Impression of the Subscriber			
Section for	Government	Employees	and Co	rporate	Emplo	yees		
* Certified that the above declaration re	egarding correction/c	change in Date of	Birth has bee	n signed b	efore me b	У		
after he / she has read the entries / ent	ries have been read	over to him / her l	by me and go	t confirme	d by him /	her. Also ce	rtified th	at the
date of birth details is as per employee	records available wit	th the Corporate.						
Signature of the Authoris	sed Person			S	tamp of	the Offic	ce	
Designation of the Authorised Person	:	Nan	ne of the Off	ice:				
Dete								
D D M M Y Y Y								
IVI IVI I I I I								

KCRA042-1.0 Page 4 of 8 Computershare

Form S2

To be filled by POP-SP		
Copy of PAN card submitted : Yes No		
	Signatu	ure of Authorized Signatory
	Name :	Place :
POP-SP Stamp	Designation :	Date:
KYC Compliance(Section A – 1,2,3,6 & 7): Yo	es	
KYC document accepted for identify proof : _		
KYC document accepted for address proof :		
Document accepted for date of birth proof : _		
Copy of PAN card submitted : Yes No (In case submitted as identity proof or date of birth proof or/and for up PAN Compliance : Yes		
	Signati	ure of Authorized Signatory
	Name :	Place :
POP-SP Stamp	Designation :	Date:
To be filled by CRA		
Received by:	CRA Registration Number:	
Received at :	Date:	
Acknowledgement Number		

INSTRUCTIONS FOR FILLING THE FORM

- a. This form is to be used for the purpose of change/correction in subscriber personal details, nominee details, reissue of PRAN card.
- b. The form is to be submitted at the PAO/DTO/POP-SP for carrying out the necessary changes.
- c. Form to be filled legibly in BLOCK LETTERS and in BLACK INK only. Please fill the form in legible handwriting so as to avoid errors in your application processing. Please do not overwrite. Corrections should be made by cancelling and re-writing and such corrections should be countersigned by the applicant.
- d. Please tick the box on the left margin of appropriate row where change/correction is required "and provide the details in the corresponding row. Please strike off the remaining blank rows for which no change is requested. Each box, wherever provided, should contain only one character (alphabet/number/punctuation mark) leaving a blank box after each word.
- e. Details Marked with (*) are the mandatory fields.
- f. Mention 12 digits PRAN correctly.

(To be provided by CRA)

- g. All dates Should be in "DDMMYYYY" Format
- h. Application incomplete in any respect and/or not accompanied by required documents is liable to be rejected. The application is liable to be rejected if mandatory fields are left blank.i. Reissue of PRAN card will be chargeable by the CRA.
- j. Subscribers are advised to retain the acknowledgement slip signed/ stamped by the POP-SP where they submit the application



KCRA042-1.0 Page 5 of 8

KCRA042-1.0

Subscriber's Personal Details

Sr. No.	Item No.	Item Details	Guidelines for Filling the Form
		Section A -	Subscriber's Personal Details
1.	1	Full Name	In case of change in name please provide the requisite proof such as marriage certificate or Gazette copy of name change.
2.	2	Gender	Please provide a copy of Gazette Notification supporting the change
3.	4	Category	Fund transfers by NRIs would be subject to regulatory requirements as prescribed by RBI from time to time and FEMA requirements.
4.	6&7	Correspondence Address& Permanent Address	An NRI subscriber would need to furnish an Indian address as present address for communication and bank details within India. All future communications will be sent to present address. List of documents accepted as proof of address is given below.
5.	12	Bank Details	The subscribers shall provide a cancelled cheque , the details of which should match the bank details provided.
		Section B - Su	bscriber's Nomination Details
6.	1 to 4	Nomination Details	 Subscriber can nominate a maximum of three nominees. Subscriber cannot fill the same nominee details more than once for same tier. Percentage share value for all the nominees must be integer. Decimals/Fractional values shall not be accepted in the nomination(s). Sum of percentage share across all the nominees must be equal to 100. If sum of percentage is not equal to 100, entire nomination will be rejected.
7.	5	Nominee"s Guardian Details	If a nominee is a minor, then nominee's guardian details shall be mandator
	1	Section D - Sul	bscriber's Date of Birth Details
8.	1	Date of Birth	Please ensure that this matches with the Date of Birth as indicated in the document provided in support
	·		

Illustrative list of documents acceptable as proof of identity and address				
Sr. No.	Proof of Identity (Copy of any one of the given below documents)	Proof of Address (Copy of any one of the given below documents)		
а	Passport issued by Government of India	Passport issued by Government of India		
b	Ration card with photograph	Ration card with photograph and residential address		
С	Bank Pass book or certificate with Photograph	Bank Pass book or certificate with photograph and residential address		
d	Voters Identity card with photograph and residential address	Voters Identity card with photograph and residential address		
е	Valid Driving license with photograph	Valid Driving license with photograph and residential address		
f	PAN Card issued by Income tax department	Letter from any recognized public authority at the level of Gazetted officer like District Magistrate, Divisional commissioner, BDO, Tehsildar, Mandal Revenue Officer, Judicial Magistrate etc.		
g	Certificate of identity with photograph signed by a Member of Parliament or Member of Legislative Assembly	Certificate of address with photograph signed by a Member of Parliament or Member of Legislative Assembly		
h	Aadhaar Card / letter issued by Unique Identification Authority of India	Aadhaar Card / letter issued by Unique Identification Authority of India clearly showing the address		

Page 6 of 8

Form S2

Sr. No.	Proof of Identity (Copy of any one of the given below documents)	Proof of Address (Copy of any one of the given below documents)
I	Job cards issued by NREGA duly signed by an officer of the State Government	Job cards issued by NREGA duly signed by an officer of the State Government
j	Photo Identity Card issued by Government, Defence, Paramilitary and Police Department"s	Latest Electricity/water bill in the name of the Subscriber / Claimant and showing the address (less than 6 months old)
k	Ex-Service Man Card issued by Ministry of Defence to their employees	Latest Telephone bill in the name of the Subscriber / Claimant and showing the address (less than 6 months old)
I	Photo Credit card	Latest Property/house Tax receipt (not more than one year old)
m		Existing valid registered lease agreement of the house on stamp paper (in case of rented/leased accommodation)
	E : You are required to bring original documents & two self-att	stamp paper (in case of rented/leased accom

GENERAL INFORMATION FOR SUBSCRIBERS

- a) For any further clarification please refer to the PFRDA website www.pfrda.org.in or call on toll free no. 1800110708
- b) The Subscriber can obtain the status of his/her application from the CRA website http://www.enps.karvy.com or through the respective employer.



KCRA042-1.0 Page 7 of 8

प्रान कार्ड हिंदी में मुद्रित कराने के लिए विवरण दें। (कृपया विवरण देवनागरी लिपि मेंही दें):

कृपया नोट करे कि इस अनुलग्नक में दिए अनुसार ही आपका नाम प्रान कार्ड पर दर्शाया जाएगा । तथापि, जन्मतिथि केवल अंग्रेजी में ही मुद्रित होगी ।

अभिदाता का	पूरा न	ाम :
प्रथम नाम*	:	
मध्य नाम		
अंतिम नाम	:	
पिता का नाम		
प्रथम नाम*		
मध्य नाम		
अंतिम नाम		
(* अनिवार्य र	थान द	अभिदाता के हस्ताक्षर/अंगूठेकानिशान*
		अभिदाताकानाम :

KCRA042-1.0 Page 8 of 8